


GOOD-ARK Electronics

Reverse Voltage 50~1000V Output Current 4.0A

Features

- •Glass passivated Bridge Rectifiers
- Ideal for PCB
- •High surge current capability
- •Moisture sensitivity: level 1, per J-STD-020
- •Solder dip 275 °C max. 7 s, per JESD 22-B106

Typical Applications



•General purpose use in AC/DC bridge full wave rectification for monitor, TV, printer, power supply, switching mode power supply, adapter, audio equipment, and home appliances applications.

Mechanical Data

•Case:GBU,Molding compound meets UL 94V-0 flammability rating,RoHS-compliant

- •Terminals:Tin plated leads, solderable per J-STD-002 and JESD22-B102 201
- •Polarity: As marked on body

Maximum Ratings (TA = 25 °C unless otherwise noted)										
Parameter		Symbol	GBU4A	GBU4B	GBU4D	GBU4G	GBU4J	GBU4K	GBU4M	Unit
Maximum repetitive peak reverse voltage		V _{RRM}	50	100	200	400	600	800	1000	v
Maximum RMS voltage		V _{RMS}	35	70	140	280	420	560	700	V
Maximum DC blocking voltage		V _{DC}	50	100	200	400	600	800	1000	V
Average rectified output current at 60Hz sinewave, R-load	TC=108°C		4.0							
	TA=25°C	I _{F(AV)}	2.3							А
Peak forward surge current single sine-wave superimposed on rated load (JEDEC Method)		I _{FSM}	135							А
Rating for fusing (t≤8.3ms)		l ² t	76							A²s
Operating junction temperature range		TJ	-55 to 150							°C
Storage temperature range		T _{STG}	-55 to 150							°C

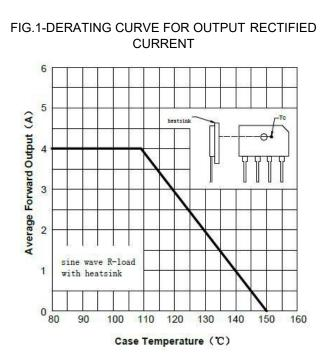


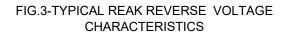
Electrical Characteristics (TA = 25 °C unless otherwise noted)										
Parameter	Test Conditions	Symbol	GBU4A	GBU4B	GBU4D	GBU4G	GBU4J	GBU4K	GBU4M	Unit
Maximum instantaneous forward voltage	I _F =2.0A	V _F	1.0				Volts			
Maximum DC reverse	TA=25°C		5.0							
current at rated DC blocking voltage	TA=125°C	I _R	250						μA	
Typical thermal resistance		R _{e ja}	26							
		R	5.5						° C/W	

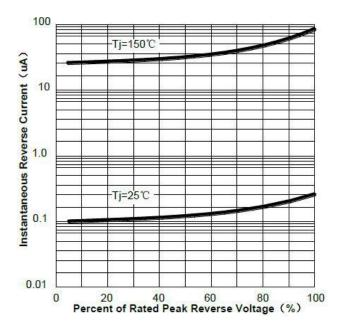


Ratings and Characteristics Curves

 $(TA = 25^{\circ}C \text{ unless otherwise noted})$







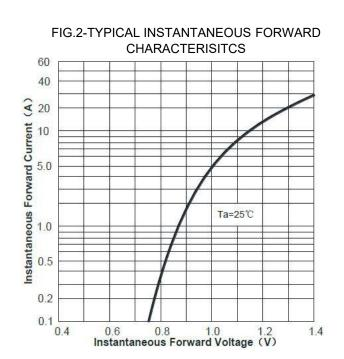
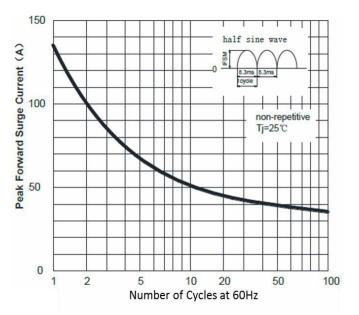


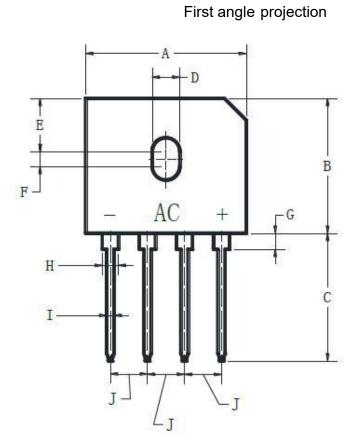
FIG.4-MAXIMUM NON-REPETITEVE PEAK FORWARD SUGER CURRENT





Package Outline Dimensions

Dimensions in millimeters



elevation view



GBU					
Dim	Min	Max			
А	21.70	22.30			
В	18.20	19.10			
С	17.20	18.29			
D	3.40	4.10			
Е	7.40	7.90			
F	1.65	2.16			
G	1.53	2.54			
Н	1.65	2.54			
	0.90	1.27			
J	4.80	5.33			
К	3.30	3.56			
L	2.30	3.00			
Μ	0.45	0.56			

left elevation

Revision History

Document Version	Date of release	Discription of changes
Rev.A	2021/3/1	Released Datasheet
Rev.B	2023/12/17	Modify document format



Disclaimers

These materials are intended as a reference to assist our customers in the selection of the Suzhou Good-Ark product best suited to the customer's application; they do not convey any license under any intellectual property rights, or any other rights, belonging to Suzhou Good-Ark Electronics Co., Ltd.or a third party.

Suzhou Good-Ark Electronics Co., Ltd. assumes no responsibility for any damage, or infringement of any thirdparty's rights, originating in the use of any product data, diagrams, charts, programs, algorithms, or circuit application examples contained in these materials.

All information contained in these materials, including product data, diagrams, charts, programs and algorithms represents information on products at the time of publication of these materials, and are subject to change by Suzhou Good-Ark Electronics Co., Ltd. without notice due to product improvements or other reasons. It is therefore recommended that customers contact Suzhou Good-Ark Electronics Co., Ltd. or an authorized Suzhou Good-Ark Electronics Co., Ltd. for the latest product information before purchasing a product listed herein. The information described here may contain technical inaccuracies or typographical errors. Suzhou Good-Ark Electronics Co., Ltd. assumes no responsibility for any damage, liability, or other loss rising from these inaccuracies or errors. Please also pay attention to information published by Suzhou Good-Ark Electronics Co., Ltd. by various means, including our website home page.

(http://www.goodark.com)

When using any or all of the information contained in these materials, including product data, diagrams, charts, programs, and algorithms, Please be sure to evaluate all information as a total system before making a final decision on the applicability of the information and products. Suzhou Good-Ark Electronics Co., Ltd. assumes no responsibility for any damage, liability or other loss resulting from the information contained herein.

The prior written approval of Suzhou Good-Ark Electronics Co., Ltd. is necessary to reprint or reproduce in whole or in part these materials.

Please contact Suzhou Good-Ark Electronics Co., Ltd. or an authorized distributor for further details on these materials or the products contained herein.